### **NUMBER TILES: ADDITION**



# Approximate starting grade: LATE GRADE 1/GRADE 2

#### **INSTRUCTIONS:**

- 1. Choose a puzzle card.
- 2. Use a set of tiles, numbered 0 9.
- 3. Use each tile ONLY ONCE to correctly complete each fact on the puzzle card.

**LEVEL 1** CARDS 1 - 4 Addition facts with addends 0, 1, 2, 3

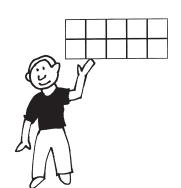
**LEVEL 2** CARDS 5 - 8 Addition facts with addends 0, 1, 2, 3, 9, 10

**LEVEL 3** CARDS 9 - 12 Addition facts with addends of 0, 1, 2, 3, 9, 10 and the doubles


**LEVEL 4** CARDS 13 - 16 Addition facts with addends 0, 2, 3, 9, 10, the doubles and near-doubles

**LEVEL 5** CARDS 17 - 20 Addition facts with addends 0, 2, 3, 8, 9, 10, the doubles and near-doubles

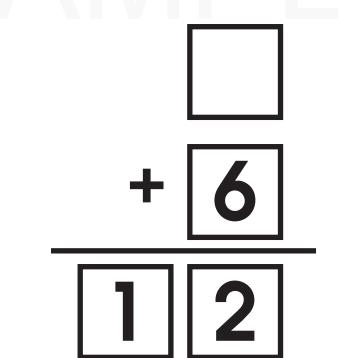
**LEVEL 6** CARDS 21 – 30 Basic addition facts



#### Card 1



## Card 9



1 2	3	4	5	6	7	8	9	0
1 2	3	4	5	6	7	8	9	0
1 2	3	4	5	<u>6</u>	7	8	9	0
1 2	3	4	5	6	7	8	9	0
1 2	3	4	5	6	7	8	9	0
1 2	3	4	5	6	7	8	9	0

#### **HOW DID I DO TODAY?**

Puzzle Card	_
I chose to start with(write fact on I	_ fact because
I did very well at	
I found this puzzle card 🚨 e	easy 🗖 hard because

#### **NUMBER TILES: ADDITION**

